

AMD, Semiconductors & Semiconductor

Anna Petsanouki Dimitris Stathogiannopoulos Vasilis Raptis

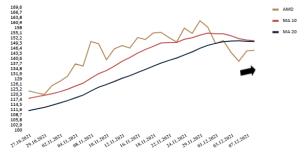


Figure 1: The Main Graph shows the stock's trend.



Figure 2: RSI is between 30-70.

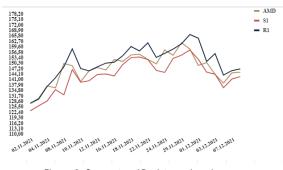


Figure 3: Support and Resistance Levels.

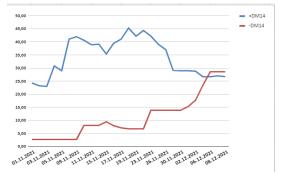


Figure 4: -DM14 sightly crossed above +DM14.

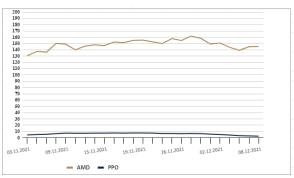


Figure 5: PPO near zero line.

Firm's Brief Description

Advanced Micro Devices, Inc. is a global semiconductor company. The Company's products include x86 microprocessors (CPUs), accelerated processing units (APUs), discrete graphics processing units (GPUs), semi-custom System-on-Chip (SOC) products and chipsets for the personal computer (PC), gaming, datacenter and markets. The Company's segments include the Computing and Graphics segment, and the Enterprise, Embedded and Semi-Custom segment. The Computing and Graphics segment primarily includes desktop and notebook processors and chipsets, discrete and integrated graphics processing units (GPUs), data center and professional GPUs and development services. The Enterprise, Embedded and Semi-Custom segment primarily includes server and embedded processors, semi-custom SoC products, development services and technology for game consoles.

Fundamental Approach

- Advanced Micro Devices Inc revenue grew by 53.98% in the 3rd Quarter in 2021.
- AMD lowers full-year sales forecast on coronavirus hit, shares slip.
- AMD Lands Meta as customer and takes in Nvidia with new supercomputing chips, sending shares up to 11%.

Technical Analysis

According to Figure 1, the 10-day MA and the 20-day MA tend to have a common trend, after 06/12/2021, that indicates a hold signal. In Figure 2, RSI is between 30-70, indicating another hold signal. In addition, in the next figure, the Support and Resistance Levels are between 142.76 and 147.10. Moreover, in figure 4 -DM14 sightly crossed above +DM14, after 06/12/2021, but the scope is not that big to indicate a sell signal. Last but not least, PPO is keep going near zero indicating nor a bullish neither a bearish trend.

Prediction

Although Advanced Micro Devices Inc revenue grew by 53.98% in the last quarter, the firm lowered its full-year sales forecast on coronavirus hit. This fundamental approach in combination with the above technical analysis, make us recommend a hold strategy.



Advanced Micro Devices Inc., Dec. 10, 2021

Academic – Research Team

Anna Petsanouki Dimitris Stathogiannopoulos Vasilis Raptis

AMD, Semiconductors & Semiconductor

DISCLAIMER

THE FINANCE CLUB OF UNIVERSITY OF MACEDONIA, THESSALONIKI, GREECE

The Finance Club of University of Macedonia - www.financeclub.gr is an independent non-profitable student organization founded by students of the University of Macedonia, Greece (UoM - www.uom.gr) that aims to build strong relations between the market and the University. Though based in the University of Macedonia, it also operates via associates in Aristotle University of Thessaloniki, Greece and other institutions. The Club's goal is to give its members the chance to view the market in a more practical approach rather than solely relying on the abstract knowledge offered by the university. In order to achieve this goal, the Club organizes various events like conferences, workshops and seminars. Moreover, its members are able to cooperate with companies by taking up real case projects to work on along with the managers of the associated companies. In addition, the Club is trying to build and expand its network among students, market professionals and professors therefore giving its members a very broad pool of potential partners and employers.

This report has been compiled by the authors mentioned above and published by them via the Finance Club UoM site and many other platforms. The club confirms that the authors are active members at the time this article is published but emphasizes the fact that opinions and views given by the authors in this article are their own views. Finance Club UoM takes no responsibility for the completeness or correctness of information provided. No investment advice is given with the text above and the reader should not take any financial position based on the information published in this article. The Club recommends extensive research by the reader before investing in any financial asset. General this report may be based on the information extracted from various sources including but not limited to various companies' and statistical agencies' websites, online portals, third-party research, annual reports etc. No representation or warranty of any kind is or may be made with respect to the accuracy or completeness of, and no representation or warranty should be inferred from, any projections or futuristic statement contained herein or any underlying assumptions. This article may include descriptions, statements, estimates and projections/futuristic statements with respect to current and anticipated performance of the underlying. Such statements, estimates and projections reflect various assumptions and best estimates made by the participants concerning anticipated results, whose assumptions and estimates may or may not prove to be accurate or correct. There are no assurances whatsoever that any statements, estimates or projections contained in this article, including without limitation any financial or business projections, accurately present in all material respects the underlying's financial and/or business position as of the respective dates specified and the results of its operations for any respective periods indicated. No copyright or trademark infringement is intended in any form.

© Copyright 2020. Finance Club UoM