

# Bayerische Motoren Werke Aktiengesellschaft, Inc. (BMW) December 26, 2022

Analysis Team: Farmakis Andreas Kyriazi Georgia Sadikaj Livia

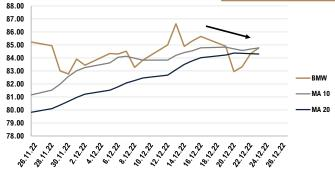


Figure 1: The Main Graph shows the down stock's trend.

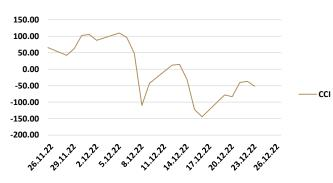


Figure 2: CCI indicates an ambiguous sell signal.



Figure 3: MACD line indicates a sell signal

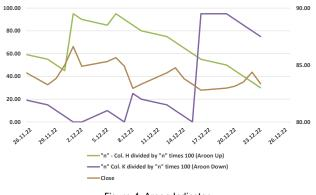


Figure 4: Aroon Indicator

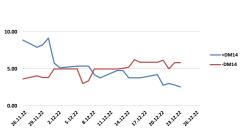


Figure 5: DMI shows a buy signal

## Firm's Brief Description

Bayerische Motoren Werke Aktiengesellschaft, together with its subsidiaries, develops, manufactures, and sells automobiles and motorcycles, and spare parts and accessories worldwide. It operates through Automotive, Motorcycles, and Financial Services segments. The Automotive segment is involved in the development, manufacture, assembling, and sale of automobiles, spare parts, accessories, and mobility services under the BMW, MINI, and Rolls-Royce brands. This segment sells its products through independent and authorized dealerships. The Motorcycles segment develops, manufactures, assembles, and sells motorcycles and scooters under the BMW Motorrad brand name, as well as spare parts and accessories. The Financial Services segment engages in automobile leasing, retail and dealership financing, multi-brand fleet, customer deposit, and insurance activities; and the provision of fleet management services under the Alphabet brand. The company was founded in 1916 and is based in Munich, Germany.

## **Fundamental Approach**

- Company's annual revenue growth of 12.87% outperformed its 3 year CAGR of -18.48%.
- Stock gave a 3 year return of 95.25% as compared to Nifty Small cap 100 which gave a return of 76.78%. (as of last trading session).
- BMW reported third-quarter operating profit of about \$3.7 billion. Wall Street was looking for about \$3.6 billion. Operating profit in the year-ago quarter came in at about \$2.9 billion.

### **Technical Analysis**

Examining the main graph (figure 1), one can observe that the price of BMW's stock is above the MA 10, the latter being above MA 20. Consequently, this exhibits an upward trend for BMW's upcoming stock price altering a sell approach. Considering CCI on the second graph (figure 2), the index ranges from around 50 in the beginning of the month to -50 towards the end; therefore, indicating an ambiguous sell signal. Furthermore, when analyzing the MACD index (figure 3), the MACD line is below the signal line crossing as a result the horizontal line 0, by therefore establishing a sell signal. Moving on to the fourth graph (figure 4), Aroon indicator provides further information regarding the buy attitude in the first half of the month, with the Aroon down latter crossing the Aroon up, signifying in the second half a sell signal. Lastly, by examining the DMI Index (figure 5), +DI line is above –DI line, enacting therefore a buy signal for BMW's stock.

#### **Prediction**

Taking into account the recent news regarding BMW's stock, the vast majority of the indicators show a downtrend of the stock by establishing a sell approach. Therefore, it is advised to keep a short – position in regards to the stock.



# Bayerische Motoren Werke Aktiengesellschaft, Inc. (BMW) December 26, 2022

Analysis Team: Farmakis Andreas Kyriazi Georgia Sadikaj Livia

## **DISCLAIMER**

## THE FINANCE CLUB OF UNIVERSITY OF MACEDONIA, THESSALONIKI, GREECE

The Finance Club of University of Macedonia - www.financeclub.gr is an independent non-profitable student organization founded by students of the University of Macedonia, Greece (UoM - www.uom.gr) that aims to build strong relations between the market and the University. Though based in the University of Macedonia, it also operates via associates in Aristotle University of Thessaloniki, Greece and other institutions. The Club's goal is to give its members the chance to view the market in a more practical approach rather than solely relying on the abstract knowledge offered by the university. In order to achieve this goal, the Club organizes various events like conferences, workshops and seminars. Moreover, its members are able to cooperate with companies by taking up real case projects to work on along with the managers of the associated companies. In addition, the Club is trying to build and expand its network among students, market professionals and professors therefore giving its members a very broad pool of potential partners and employers.

This report has been compiled by the authors mentioned above and published by them via the Finance Club UoM site and many other platforms. The club confirms that the authors are active members at the time this article is published but emphasizes the fact that opinions and views given by the authors in this article are their own views. Finance Club UoM takes no responsibility for the completeness or correctness of information provided. No investment advice is given with the text above and the reader should not take any financial position based on the information published in this article. The Club recommends extensive research by the reader before investing in any financial asset. General this report may be based on the information extracted from various sources including but not limited to various companies' and statistical agencies' websites, online portals, third-party research, annual reports etc. No representation or warranty of any kind is or may be made with respect to the accuracy or completeness of, and no representation or warranty should be inferred from, any projections or futuristic statement contained herein or any underlying assumptions. This article may include descriptions, statements, estimates and projections/futuristic statements with respect to current and anticipated performance of the underlying. Such statements, estimates and projections reflect various assumptions and best estimates made by the participants concerning anticipated results, whose assumptions and estimates may or may not prove to be accurate or correct. There are no assurances whatsoever that any statements, estimates or projections contained in this article, including without limitation any financial or business projections, accurately present in all material respects the underlying's financial and/or business position as of the respective dates specified and the results of its operations for any respective periods indicated. No copyright or trademark infringement is intended in any form.

© Copyright 2020. Finance Club UoM